



1. Key Financial Metrics

Group Turnover €149m

(+45% y-o-y)

Group EBITDA €9m

(turnaround from -€7m y-o-y)

Group EAT €18m

(turnaround from -€18m y-o-y)

Projects to Be Executed €2.1bn

(+71% or + c.€1bn y-o-y)

Cash €60m

(+138% ytd)

Equity €177m

(+194% ytd)

Net Debt €94m

(-26% ytd)

Market Capitalization €0.5bn

(+10/% y-o-y)

2. Message from Our CEO



"The first six months of 2023 were marked by a series of important events, with profound impact on the company's growth potential. In January, Intrakat completed successfully, a share capital increase of €100m, securing the required funds in order to proceed with the implementation of its strategic planning. At the end of March, the company acquired 100% of the share capital of construction company AKTOR

S.A. for a cash consideration of €100m. Furthermore, throughout the first half of 2023, Intrakat assumed many new landmark projects, bringing the total amount of projects to be executed to a new historic high of €2.1bn.

In terms of financial performance, consolidated turnover during H1 2023 surged at €149m, marking a 45% increase versus H1 2022. Within less than 12 months since the assumption of the company's management, achieved an impressive turnaround regarding profitability at operating level. Thus, consolidated EBITDA shaped at profits of €9m versus losses of €7m during H1 2022, while earnings after taxes stood at profits of €18m over losses of €18m a year ago. Remarkable improvement was also recorded regarding the Group's capital structure and liquidity".

Overall, the first half of 2023 further established Intrakat among the leading constructions groups in Greece. Robust performance recorded by all segments, contributed to strong operating profitability achieved during the period, signaling Intrakat's solid turnaround and paving the ground for joining forces with Aktor.

3. HY 2023 Highlights

Significant events marked positively H1 2023, having a profound impact on Intrakat's growth potential.

- Jan: €100m Share Capital Increase
- Feb: Mouzaki wind park enters final construction stage
- Mar: Acquisition of 100% of Aktor S.A. (pending approval from competent authorities)
- Apr: Signing of 2 flagship PPPs:
 - Kalamata Pylos Roadway, budget €239m
 - Northern Roadway of Crete (BOAK), budget €189m
- Apr: Preferred bidder in PPP "Residencies of University of Crete", budget €206m
- May: Construction of Marina Residential Tower, Hellenikon, budget €350m
- Jun: Ecomar Project UAE, budget €352m
 - Construction of a terminal station for oil storage, on behalf of the company ECOMAR STORAGE SOLUTIONS FZE in UAE, Fujairah region
- Post Jun: Preferred bidder in RAWEW's tender for the construction of 3 energy storage units, in Evia and Rodopi, 100MW power



4. Key Financial Information

4.1. Statement of Financial Position

	GROUP			COMPANY			
(Amounts in € '000)	31.12.2021	31.12.2022	30.06.2023	31.12.2021	31.12.2022	30.06.2023	
ASSETS							
Non-current assets	165.7	222.7	260.1	114.5	127.6	161.4	
Inventory	9.4	10.2	10.1	2.0	2.7	4.1	
Trade receivables	119.1	105.8	167.4	117.5	113.3	151.5	
Cash and cash equivalents	15.5	25.4	60.5	13.6	18.1	55.9	
Other current assets	55.9	61.8	79.2	55.2	60.3	79.1	
TOTAL ASSETS	365.6	425.8	577.3	302.9	321.9	452.0	
EQUITY & LIABILITIES							
Long term bank loans	71.3	71.4	69.8	40.2	29.5	22.7	
Other long-term liabilities	39.9	44.8	66.9	19.4	18.4	41.1	
Short term bank loans	69.8	81.5	84.4	57.8	61.4	63.0	
Trade creditors	135.6	162.2	170.4	130.0	137.6	152.9	
Other short-term liabilities	7.3	5.6	8.5	6.0	5.3	3.2	
Total Liabilities	323.8	365.5	400.0	253.3	252.2	282.8	
Share capital	14.4	22.5	48.2	14.4	22.5	48.2	
Other Company's shareholders equity	25.8	36.0	120.7	35.2	47.2	121.1	
Total equity attributed to company shareholders	40.2	58.5	168.8	49.6	69.7	169.2	
Non-controlling interests	1.6	1.8	8.4	0.0	0.0	0.0	
Total equity	41.8	60.3	177.3	49.6	69.7	169.2	
TOTAL EQUITY & LIABILITIES	365.6	425.8	577.3	302.9	321.9	452.0	

4.2. Statement of Comprehensive Income

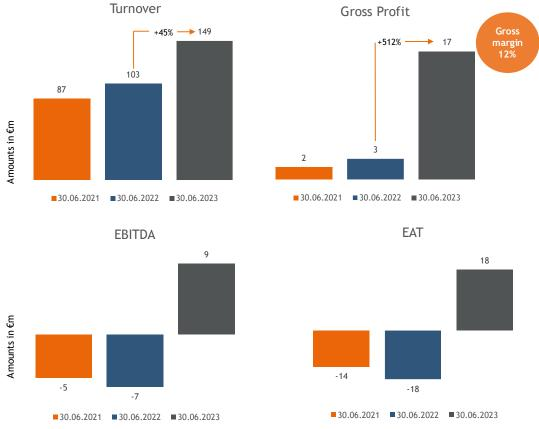
	THE GROUP			THE COMPANY			
(Amounts in € '000)	01.01- 30.06.2021	01.01- 30.06.2022	01.01- 30.06.2023	01.01- 30.06.2021	01.01- 30.06.2022	01.01- 30.06.2023	
Turnover	87.0	103.1	149.2	86.7	94.7	139.4	
Cost of sales	-85.4	-100.3	-132.0	-83.6	-92.0	-123.1	
Gross Profit	1.6	2.8	17.2	3.1	2.7	16.3	
Other income	0.8	0.8	27.8	0.8	0.6	1.1	
Administrative expenses	-10.3	-11.7	-13.5	-8.9	-9.5	-11.5	
Net impairment of financial							
assets	-0.3	-3.3	-0.7	-0.3	-3.2	-0.4	
Impairment of other assets	-0.3	-0.4	-1.2	-0.3	-5.1	-0.2	
Other profits / (losses) net	0.0	-1.6	0.2	0.0	-1.6	0.2	
Financial cost (net)	-5.3	-5.5	-6.2	-4.2	-4.0	-5.2	
Profits / (losses) for affiliates							
and non-controlling							
participations	0.3	0.3	-0.4	0.0	0.0	0.0	
(Losses) / profits before Taxes	-13.5	-18.5	23.2	-9.9	-20.1	0.3	
Income tax	-0.7	0.1	-5.5	-0.6	0.2	-0.2	
Net (losses) / profits for the							
period	-14.2	-18.4	17.7	-10.5	-19.9	0.1	
EBITDA	-5.8	-8.6	7.0	-4.2	-8.1	6.7	
Adjusted EBITDA	-5.4	-6.5	8.8	-3.9	-6.1	7.3	

4.3. Statement of Cash Flows

	THE GROUP			THE COMPANY			
(Amounts in €m)	01.01- 30.06.2021	01.01- 30.06.2022	01.01- 30.06.2023	01.01- 30.06.2021	01.01- 30.06.2022	01.01- 30.06.2023	
Cash Flows from operating activities	30.00.2021	30,00,2022	30.00.2023	30,00,2021	30.00.2022	30.00.2023	
(Loss) / Profit of period	-14.2	-18.4	17.7	-10.5	-19.9	0.1	
Adjustments for:							
Taxes	0.7	-0.1	5.5	0.6	-0.2	0.2	
Depreciation	2.5	2.9	4.4	1.2	1.3	1.9	
Impairments	0.7	3.7	1.9	0.7	8.3	0.6	
Net interest income / expense	5.3	5.5	6.2	4.2	4.0	5.2	
Other	-0.3	-0.3	0.2	0.0	0.0	-0.7	
Cash flows from operating activities							
before changes in working capital	-5.4	-6.7	36.0	-3.9	-6.4	7.3	
Changes in working capital:	2.4	4.0	4.0	2.5	0.2	4.5	
(Increase) / Decrease in inventory	2.6	-1.2	-1.0	3.5	-0.3	-1.5	
(Increase) / Decrease in receivables	10.3	-3.3	-76.4	5.8	6.6	-53.2	
(Increase) / Decrease in liabilities	-6.7 -0.7	20.9 0.1	11.8 0.0	5.8	9.3	24.4	
(Increase) / Decrease in provisions (Increase) / Decrease in personnel	-0.7	0.1	0.0	-0.7	0.1	0.0	
provisions due to retirement	0.0	0.0	0.0	0.0	0.0	0.0	
provisions due to retirement	5.6	16.5	-65.5	14.4	15.6	-30.4	
Cash flows from operating activities	0.2	9.7	-29.5	10.6	9.2	-23.1	
Interest paid	-5.6	-5.2	-7.4	-4.5	-4.2	-6.0	
Income tax paid	-2.1	-2.6	-3.3	-2.0	-2.3	-3.5	
Net cash flows from operating							
activities (a)	-7.5	1.9	-40.3	4.0	2.7	-32.6	
Cash Flows from investing activities							
Acquisition of tangible assets	-10.8	-25.5	-3.2	-0.5	-0.5	-0.6	
Advance payment for the acquisition of							
subsidiary	0.0	0.0	-20.0	0.0	0.0	-20.0	
Acquisition of subsidiaries (minus cash	4.3	0.5	0.0	4 4	2.4	0.0	
and cash equivalents of subsidiary)	-4.2	-8.5	0.0	-4.4	-3.6	0.0	
Other	0.2	-2.2	-0.6	0.3	-24.8	-2.1	
Net cash flow from investing activities (b)	-14.7	-36.2	-23.8	-4.6	-28.9	-22.7	
Cash flows from financing activities	1-7.7	30.2	23.0	4.0	20.7	22.7	
Issue of common registered shares	0.5	51.4	100.0	0.5	51.4	100.0	
New debt issued	55.3	33.9	50.1	30.4	23.7	41.8	
Debt repaid	-38.5	-40.1	-48.8	-34.4	-38.4	-47.0	
Other	-0.5	2.3	-2.1	-0.6	-0.9	-1.7	
Net cash flows from financing							
activities (c)	16.8	47.4	99.2	-4.2	35.8	93.1	
Net increase / (decrease) in cash and							
cash equivalents (a) + (b) + (c)	-5.4	13.0	35.1	-4.7	9.6	37.8	
Cash and cash equivalents at beginning	42 5	45.5	25 4	0.7	42.7	40.4	
of the period Cash and cash equivalents at the end	12.5	15.5	25.4	9.7	13.6	18.1	
of the period	7.1	28.6	60.5	5.0	23.3	55.9	

5. Comments on Key Financial Information

Remarkable boost recorded in group turnover and gross profit margin



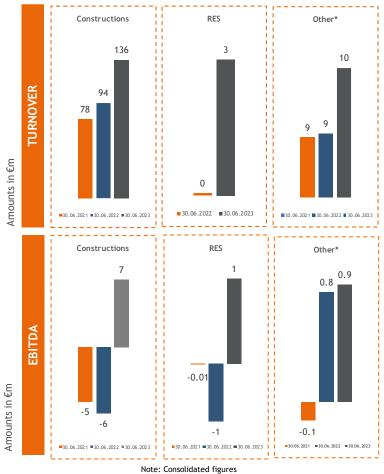
Note: Consolidated figures

- Consolidated turnover surged at €149m, recording a 45% increase compared to €103m during H1 2022.
- Group gross profit boosted at €17m from €3m a year ago, marking an astonishing 512% increase.
- Consolidated gross margin shaped at 12% over 3% on the comparative period, enhanced by circa 900 bps, on the back of the execution of profitable higher margin projects.
- Consolidated EBITDA returned to profits and amounted to €9m as opposed to losses of €7m during H1 2022.
- Earnings after taxes practically doubled to €18m from €18m a year ago.
- H1 2023 EAT include extraordinary non-recurring €27m income from judicial settlement.

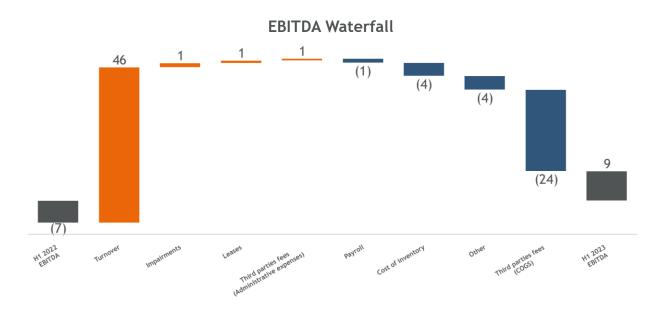




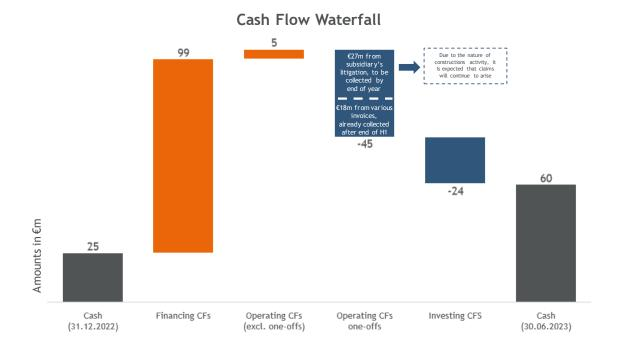
A positive footprint in all segments drives EBITDA to recover in less than 12 months since new management took over



*Other segment refers to metallic constructions, real estate, ICT, waste management



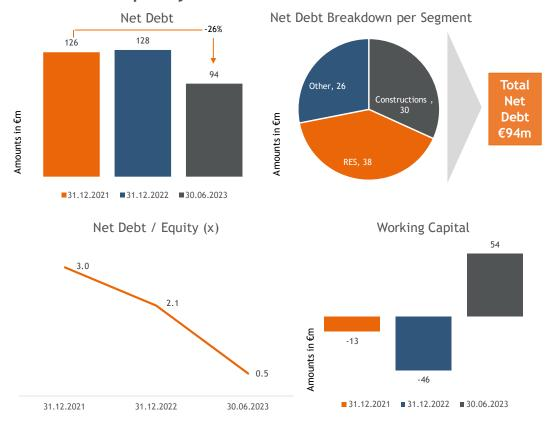
Proceeds from share capital increase contribute to €60m cash raise



- Cash flows from operating activities one-offs amounting to €45m, refer to a €27m receivable of subsidiary RURAL CONNECT, related to a judicial settlement, which is expected to be collected until the end the year and a €17m receivable from invoices, which has been already collected after the end of H1 2023.
- Acquisitions of new tangible assets as well as the advance payment for the acquisition of AKTOR shaped cash flows from investing activities to -€24m.
- The proceeds from the share capital increase contributed to cash flow from financing activities of €99m.
- Overall cash and cash equivalents during the period increased by €35m, leading total cash on a consolidated basis as at 30.06.2023 to surge at €60m.



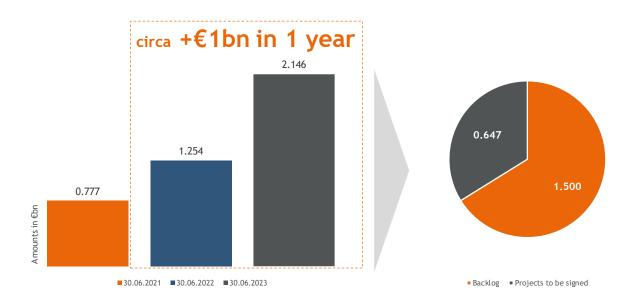
which in turn lead to a significant decrease in net debt and impressive improvement in liquidity



- With debt remaining relatively unchanged in comparison to FY 2022, the surge in cash lead to a significant decrease in net debt, which amounted to €94m on 30.06.2023 from €128m on 31.12.2022.
- RES segment due to intense investments required to install capacity has absorbed the largest part of group's net debt with €38m, followed by constructions segment with €30m. Metallic constructions with €10m and real estate with €16m form net debt of Other Segment.
- As net debt dropped to €94m and group equity climbed to €177m, net debt to equity ratio deescalated to 0.5x from 2.1x as at 31.12.2022.
- Current assets increased by 56% to € 317m. At the same time, current liabilities went up only by 6% to €263m, driving working capital to return to positive ground after 2 years, shaping at €54m.



Construction projects to be executed recorded a new €2.15bn historic high



Out of total backlog of €1.50bn during H1 2023, new contracts signed amounted to €0.92bn



6. ESG

Company's culture and strategy integrates ESG practices



UTILISATION OF NATURAL RESOURCES

INVESTMENT IN NEW FORMS OF ENERGY PRODUCTION CIRCULAR ECONOMY

- Reducing carbon footprint to 0.04 CO2/m2 for the Company's headquarters
- Management and Containment of 1,534 tons of CO2 total emissions of Offices and Construction sites
- Utilization of RES for Energy production and development of RES licenses portfolio of 2.7 GW total capacity
- Development of innovative activities within the framework of the Circular Economy
- Responsible waste management of 626,754 tons (2022) of Excavation, Construction and Demolition Waste (ECW) recycled for alternative management



SOCIETY

EQUAL OPPORTUNITIES AND INCLUSION

- Boost investments related to qualitative, systematic education and training for all our employees totaling €51,980 and 7.09h av. training hours
- Health and Safety services for all our employees
- SKILLS DEVELOPMENT
- Linking skills to Sustainability, Digitization and Innovation in business environment
- UPGRADE QUALITY OF LIFE
- Development of initiatives agains poverty, hunger and social inequalities
- Initiatives that promote culture, sports and education of young people



BUSINESS ETHICS AND FAIR COMPETITION

- Integration of international standards and best practices
- Partnerships with suppliers based on fundamental principles of impartiality, objectivity and honesty, with 95% of supplies coming from domestic suppliers, and 5% from abroad. 15% comes from local suppliers and businesses located in the regions of active construction sites
- Standardization of procedures and ongoing development of Group's policies
- REGULATORY COMPLIANCE TRANSPARENCY AND BUSINESS INTEGRITY
- Enforcement of consultation practices
- Anti-Corruption policies

7. The Acquisition of AKTOR

Joining forces with AKTOR, establishes Intrakat's leading position

On March 31, 2023, Intrakat signed with companies of Hellaktor Group, a binding SPA for the acquisition of 100% of AKTOR SA for a cash consideration of €100m. the completion of the transaction is pending competent authorities' approval expected within Q4 2023.

The agreement also provided that €114m liabilities of AKTOR SA to ELLAKTOR Group companies, will be repaid gradually from AKTOR with Intrakat's guarantee, within 19 months from the completion of the transaction.

The acquisition of AKTOR Establishes Intrakat among leading Greek construction groups and among others:

- 1. Enhances Intrakat's international presence
- 2. Creates a combined backlog circa €5bn
- 3. Generates a series of synergies and economies of scale

8. About Intrakat

Founded in 1987, Intrakat (INKAT, INKAT:GA, INCr.AT) represents today one of the leading and most rapidly growing constructions groups in Greece, with established presence in the wider region of Southeastern Europe.

The company possesses a 7th class degree of the Register of Public Works Contractors and focuses in a particularly diversified portfolio of infrastructure projects, environmental projects, PPPs & concessions, renewable energy sources, real estate and waste management. Intrakat possesses accumulated experience and extensive knowhow in all the sectors of its activities and stands out for its specialized human resources. Intrakat is a strategic partner of sustainable development, with responsible and transparent operations, a strict corporate governance framework and a well-developed program of initiatives concerning society, the environment and employees, which creates added value for all stakeholders in each one of its areas of activity. The company has been listed on the Athens Exchange since 2001.

9. Contact Details

Loukas Karalis, Chief Strategy & Investor Relations Officer Ioanna Papavasileiou, Investor Relations

INTRAKAT
19klm Markopoulo Avenue, 19002 Paiania
Tel +30 210 667 4700 | E-mail: ir@intrakat.gr
www.intrakat.gr

Disclaimer

Some of the information in this presentation contains forward-looking statements within the meaning of securities laws. All forward-looking statements address matters that involve risk and uncertainties and there are many important risks, uncertainties and other factors that could cause the Company's actual results, as well as those of the markets the Company is activated, levels of activity, performance, achievements and prospects to differ materially from the forward-looking statements contained in this document. Further details of potential risks and uncertainties affecting INTRAKAT S.A. are described in the company's filings with the Athens Exchange. These forward-looking statements speak only as of the date of this presentation.

The Company undertakes no obligation to publicly update or review any forward-looking statements, whether as a result of new information, future developments or otherwise.

This presentation is a product of INTRAKAT.

Copy, distribution and use without the company's authorization is strictly prohibited.